# The Annual Quality Assurance Report (AQAR) of the IQAC

All NAAC accredited institutions will submit an annual self-reviewed progress report to NAAC, through its IQAC. The report is to detail the tangible results achieved in key areas, specifically identified by the institutional IQAC at the beginning of the academic year. The AQAR will detail the results of the perspective plan worked out by the IQAC. (*Note: The AQAR period would be the Academic Year. For example, July 1, 2012 to June 30, 2013*)

Part – A

AQAR for the year (for example 2013	<b>3-14</b> ) 2012 - 2013		
I. Details of the Institution			
1.1 Name of the Institution	INDIAN INSTITUTE OF MANAGEMENT AND COMMERCE		
1.2 Address Line 1	Adjacent To Telephone Bhavan		
Address Line 2	Khairatabad		
City/Town	Hyderabad		
State	Telangana		
Pin Code	500004		
Institution e-mail address	iimc1973@gmail.com		
Contact Nos.	040-23237902, 23231542		
Name of the Head of the Institution:	K.Raghuveer		
Tel. No. with STD Code:	040-23237902		

Mobile:	09246292767
Name of the IQAC Co-ordinator:	A.V.Ayyapu Reddy
Mobile:	09866206989
IQAC e-mail address:	iqac@iimchyderabad.com
1.3 NAAC Track ID (For ex. MHCOGN OR	
1.4 NAAC Executive Committee No. & 1	Date: NAAC/A&AOC/EC – 53/71/2010

(For Example EC/32/A&A/143 dated 3-5-2004. This EC no. is available in the right corner- bottom of your institution's Accreditation Certificate)

1.5 Website address:

www.iimchyderabad.com

Web-link of the AQAR:

http://www.iimchyderabad.com/AQAR2012-13.docx

For ex. http://www.ladykeanecollege.edu.in/AQAR2012-13.doc

### 1.6 Accreditation Details

Sl. No.	Cycle	Grade			
SI. NO.	Cycle	Uraue	CULA	Accreditation	Period
1	1 <sup>st</sup> Cycle	В	2.30	2010	Sep 3 <sup>rd</sup> 2015
2	2 <sup>nd</sup> Cycle				
3	3 <sup>rd</sup> Cycle				
4	4 <sup>th</sup> Cycle				

1.7 Date of Establishment of IQAC :DD/MM/YYYY

1.8 Details of the previous year's AQAR submitted to NAAC after the latest Assessment and Accreditation by NAAC ((for example AQAR 2010-11submitted to NAAC on 12-10-2011)

i. AQARN	A(DD/MM/YYYY)
ii. AQARN	(DD/MM/YYYY)
iii. AQARN	(A(DD/MM/YYYY)
iv. AQARN	(DD/MM/YYYY)
1.9 Institutional Status	
University Stat	e entral Deemed Private
Affiliated College Yes	V No
Constituent College Yes	No v
Autonomous college of UGC Yes	No v
Regulatory Agency approved Institutio	n Yes No V
(eg. AICTE, BCI, MCI, PCI, NCI)	
Type of Institution Co-education	✓ Men Women
Urban	v Rural ☐ Tribal _
Financial Status Grant-in-aid	$ \qquad \qquad$
Grant-in-aid + S	elf Financing $\bigvee$ Totally Self-financing
1.10 Type of Faculty/Programme	
Arts Science V	$ mmerce \qquad \bigvee \qquad W \qquad \square \ PEI (Phys Edu) \square $
TEI (Edu) Engineering	Health Science Management V
Others (Specify)	
1.11 Name of the Affiliating University (for	or the Colleges) OSMANIA UNIVERSITY

# 1.12 Special status conferred by Central/ State Government-- UGC/CSIR/DST/DBT/ICMR etc

Autonomy by State/Central Govt. / University	<sup>7</sup> NA	]
University with Potential for Excellence	NA	UGC-CPE _
DST Star Scheme	_	UGC-CE _
UGC-Special Assistance Programme	_	DST-FIST _
UGC-Innovative PG programmes	_	Any other ( <i>Specify</i> )
UGC-COP Programmes	2	
2. IQAC Composition and Activit	<u>ties</u>	
2.1 No. of Teachers	4	
2.2 No. of Administrative/Technical staff	-	
2.3 No. of students	-	
2.4 No. of Management representatives	-	
2.5 No. of Alumni	-	
2. 6 No. of any other stakeholder and	-	
Community representatives		
2.7 No. of Employers/ Industrialists	-	
2.8 No. of other External Experts	-	
2.9 Total No. of members	-	
2.10 No. of IQAC meetings held	2	

2.11 No. of meetings with various stakeholders: No. Faculty 02	
Non-Teaching Staff Students _ Alumni _ Others _	
2.12 Has IQAC received any funding from UGC during the year? Yes No $\sqrt{100}$	
If yes, mention the amount	
2.13 Seminars and Conferences (only quality related)	
(i) No. of Seminars/Conferences/ Workshops/Symposia organized by the IQAC	
Total Nos.   3   International   International   International	٧
(ii) Themes	
Interview skills	
Group Discussions	
Resume writing	
Project Work	
Social Awareness Programs	

2.14 Significant Activities and contributions made by IQAC :

- Graduate Employability Programme
- Social awareness Programs
- Cultural fest (Samskruti)

#### 2.15 Plan of Action by IQAC/Outcome

The plan of action chalked out by the IQAC in the beginning of the year towards quality enhancement and the outcome achieved by the end of the year \*

Plan of Action	Achievements
Career Awareness Programmes	Graduate Employability Program with HDFC
Workshops	Organised workshops with eminent industrialists and educationalists.
Publications	Release of IIMC Diary

\* Attach the Academic Calendar of the year as Annexure.

2.15 Whether the AQAR was placed in statutory body

Syndicate

Yes

Any other body

Provide the details of the action taken

v

Management

- To take up more infrastructural developments in the campus. •
- Driving faculty towards research. •

# Part – B Criterion – I

# I. Curricular Aspects

Level of the Programme	Number of existing Programmes	Number of programmes added during the year	Number of self-financing programmes	Number of value added / Career Oriented programmes
PhD	-	-	-	-
PG	1	-	-	-
UG	5	-	-	-
PG Diploma	-	-	-	-
Advanced Diploma	-	-	-	-
Diploma	-	-	-	-
Certificate	-	-	-	2
Others	-	-	-	-
Total	6	-	-	2
Interdisciplinary	-	-	-	-
Innovative	-	-	-	-

#### 1.1 Details about Academic Programmes

1.2 (i) Flexibility of the Curriculum: CBCS/Core/Elective option / Open options (ii) Pattern of programmes:

Pattern	Number of programmes
Semester	01 (PG)
Trimester	-
Annual	05 (UG)
dback from stakehold	lers* Alumni _ Parents _ Employers _ Students _

Mode of feedback : Online

٧ Ianual

-operating schools (for PEI)

\*Please provide an analysis of the feedback in the Annexure

1.4 Whether there is any revision/update of regulation or syllabi, if yes, mention their salient aspects.

NA

1.5 Any new Department/Centre introduced during the year. If yes, give details.

NA

# Criterion – II

## 2. Teaching, Learning and Evaluation

of

2.1 Total No. permanent faculty

Total	Asst. Professors	Associate Professors	Professors	Others
39	39	-	-	

04

2.2 No. of permanent faculty with Ph.D.

2.3 No. of Faculty Positions Recruited (R) and Vacant (V) during the year

ns Z)	Asst. Profes	sors	Associa Profess		Profes	sors	Others		Total	
)	R	V	R	V	R	V	R	V	R	V
	11	-	-	-	-	-	-		11	-

19

2.4 No. of Guest and Visiting faculty and Temporary faculty

2.5 Faculty participation in conferences and symposia:

	•	*	
No. of Faculty	International level	National level	State level
Attended	-	-	2
Presented papers	-	-	-
Resource Persons	-	-	-

2.6 Innovative processes adopted by the institution in Teaching and Learning:

•	Organising more workshops

- 2.7 Total No. of actual teaching days during this Academic year
- 2.8 Examination/ Evaluation Reforms initiated by the Institution (for example: Open Book Examination, Bar Coding, Double Valuation, Photocopy, Online Multiple Choice Questions)

-	-	-

NA

2.9 No. of faculty members involved in curriculum restructuring/revision/syllabus development as member of Board of Study/Faculty/Curriculum Development workshop

2.10 Average percentage of attendance of students

75%

190 days

Title of the Programme	No. of students Appeared	No. of students Passed	Pass %
B Com Hons I	80	80	100
B Com Hons II	80	80	100
B Com Hons III	75	64	85.3
B Com Comp I	130	130	100
B Com Comp II	125	125	100
B Com Comp III	118	96	81.3
B Com Gen I	65	65	100
B Com Gen II	61	61	100
B Com Gen III	61	42	68.8
B BA I	70	70	100
B BA II	19	19	100
B Sc. (MSCs) I	52	52	100
B Sc. (MSCs)II	38	52	100
B Sc. (MSCs) II	44	28	63.5
M.Com I	43	43	100
M.Com II	37	33	88.8

2.11 Course/Programme wise distribution of pass percentage :

2.12 How does IQAC Contribute/Monitor/Evaluate the Teaching & Learning processes :

The institute evaluates the Teaching and learning processes through various mechanisms.

- Mid-term Examinations
- Pre-final Examinations
- 2.13 Initiatives undertaken towards faculty development

Faculty / Staff Development Programmes	Number of faculty benefitted
Refresher courses	-
UGC – Faculty Improvement Programme	-
HRD programmes	-
Orientation programmes	-
× Faculty exchange programme	-
Staff training conducted by the university	-
Staff training conducted by other institutions	-
Summer / Winter schools, Workshops, etc.	-
Others	-

2.14 Details of Administrative and Technical staff

Category	Number of Permanent Employees	Number of Vacant Positions	permanent	Number of positions filled temporarily
Administrative Staff	7	-	-	-
Technical Staff	-	-	2	-

## **Criterion – III**

# 3. Research, Consultancy and Extension

3.1 Initiatives of the IQAC in Sensitizing/Promoting Research Climate in the institution

Encouraging faculty to write articles

3.2 Details regarding major projects

	Completed	Ongoing	Sanctioned	Submitted
Number	-	-	-	-
Outlay in Rs. Lakhs	-	-	-	-

3.3 Details regarding minor projects

	Completed	Ongoing	Sanctioned	Submitted
Number	-	-	-	-
Outlay in Rs. Lakhs	-	-	-	-

#### 3.4 Details on research publications

	International	National	Others
Peer Review Journals	1	-	-
Non-Peer Review Journals	-	-	-
e-Journals	-	-	-
Conference proceedings	-	-	-

3.5 Details on Impact factor of publications:

Range A	verage v	h-index	Nos. in SCOPUS	
---------	----------	---------	----------------	--

3.6 Research funds sanctioned and received from various funding agencies, industry and other organisations

Nature of th	e Project	Duration Year	Name of the funding Age		al grant	Received		
Major proje	cts	-	-	-	ettonieu	_		
Minor Proje		_	_			_		
ĩ	nary Projects	-	_	-		-		
^			-					
Industry spo		-	-	-		-		
University/	-	e -	-	-		-		
(other than comput	earch projects (sory by the University)	-	-	-		-		
Any other(S	pecify)	-	-	-		-		
Total		-	-	-		-		
3.8 No. of Universi	ii) Without ISBN No							
<ul><li>3.9 For colleges</li><li>3.10 Revenue generation</li></ul>	Autono INSPII rated through c	RE _	CPE _ CE _	-	3T Star S	cheme (specify)	-	
	г				T	1		
3.11 No. of conference	ences	Level	International	National	State	University	College	
	<b>.</b>	Number	-	-		-		
organized by th	e Institution	Sponsoring agencies	-	-	-	-	-	
3.12 No. of faculty served as experts, chairpersons or resource persons       -         3.13 No. of collaborations       International       -         3.14 No. of linkages created during this year       -								

3.15 Total budget for research for current year in lakhs:

From funding agency	-	From Management of University/College	
Total	-		

3.16 No. of patents received this year

Type of Patent		Number
National	Applied	-
Inational	Granted	-
International	Applied	-
International	Granted	-
Communictiond	Applied	-
Commercialised	Granted	-

3.17 No. of research awards/ recognitions received by faculty and research fellows Of the institute in the year

Total	International	National	State	University	Dist	College
-	_	-	-	-	-	-

3.18 No. of faculty from the Institution who are Ph. D. Guides and students registered under them

	-	
Γ		٦
	-	

3.19 No. of Ph.D. awarded by faculty from the Institution

3.20 No. of Research scholars receiving the Fellowships (Newly enrolled + existing ones)

JRF	-	SRF	-	Project Fellows	-	Any other	-
				Ľ			

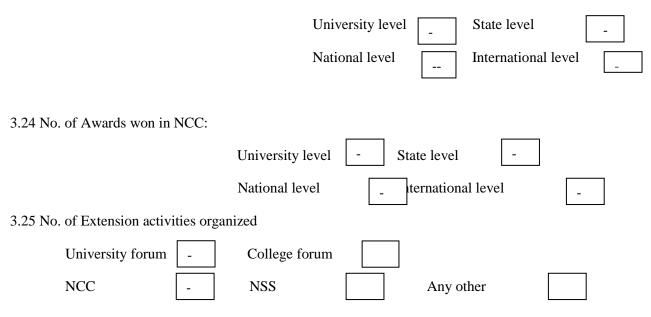
3.21 No. of students Participated in NSS events:

University level	-	State level	-		
National level	-	International level		-	

3.22 No. of students participated in NCC events:

University level	-	State level	-
National level	-	International level	-

3.23 No. of Awards won in NSS:



3.26 Major Activities during the year in the sphere of extension activities and Institutional Social Responsibility

• Blood donation camp

# Criterion – IV 4. Infrastructure and Learning Resources

4.1 Details of increase in infrastructure facilities:

Facilities	Existing	Newly created	Sour ce of Fund	Total
Campus area	1772.59 Sq. mts	-	Self	1772.59 Sq. mts
Class rooms	16	4	-	20
Laboratories	2 Computer Labs, 1 Commerce Lab		-	3
Seminar Halls	1	-	-	1
No. of important equipments purchased $(\geq 1-0 \text{ lakh})$ during the current year.	<ul> <li>103 computers,</li> <li>1 generator,</li> <li>2 Printers,</li> <li>1 Refrigerator,</li> <li>2 Projectors,</li> <li>3 UPS,</li> <li>1 Photocopy Machine,</li> <li>1 Risograph</li> </ul>	1 Computer, 1 AC,	Self/ UGC	<ul> <li>104 computers,</li> <li>1 generator,</li> <li>5 Printers,</li> <li>1 Refrigerator,</li> <li>2 Projectors,</li> <li>3 UPS,</li> <li>1 ACs,</li> <li>1 Photocopy</li> <li>Machine,</li> <li>1 Risograph,</li> </ul>

Value of the equipment purchased during the year (Rs. in Lakhs)	37,12,591	Self/ UGC	
Others			

#### 4.2 Computerization of administration and library

#### 4.3 Library services:

	Existing		Newly add	ed	Total	
	No.	Value	No.	Value	No.	Value
Text Books	16255	-	502	1,38,242	16757	-
Reference Books	-	-	-	-	-	-
e-Books	-	-	-	-	-	-
Journals	-	-	-	-	52	-
e-Journals	-	-	-	-	-	-
Digital Database	-	-	-	-	-	-
CD & Video	-	-	-	-	-	-
Others (specify)	-	-	-	-	-	-

-

4.4 Technology up gradation (overall)

	Total Computers	Computer Labs	Internet	Browsing Centres	Computer Centres	Office	Depart- ments	Others
Existing	103	3	3	1	-	5	1	3
Added	1	-	-	-	-	-	-	-
Total	104	3	3	1	-	5	1	3

- 4.5 Computer, Internet access, training to teachers and students and any other programme for technology Upgradation (Networking, e-Governance etc.)
  - Internet Facility through broad band

4.6 Amount spent on maintenance in lakhs :

i) ICT	84,115
ii) Campus Infrastructure and facilities	4,19,456
iii) Equipments	50,193
iv) Others	1,16,168
Total :	6, 69,932

# Criterion – V 5. Student Support and Progression

5.1 Contribution of IQAC in enhancing awareness about Student Support Services

- Display of information on Notice boards.
- Circulation of notices to class rooms.
- Updating Website.

5.2 Efforts made by the institution for tracking the progression

- Conducting Mid-terms, Prefinal exams.
- Guest lectures, Workshops and employability programs

5.3 (a) Total Number of students	UG	PG	Ph. D.	Others				
× /	1024	80	-	-				
(b) No. of students outside the state								
(c) No. of international students			6					
$\begin{array}{c ccc} No & \% \\ \hline Men & 5 & 83 \end{array} Wom$	en	E	No % 1 17	]				

Last Year(2011-	ast Year(2011-12)				This Year(2012 – 13)						
General	SC	ST		Physically Challenged	Total	General	SC	ST		Physically Challenged	Total
552	80	13	306	0	939	575	97	12	340	0	1024

Demand ratio UG: 1:1

Dropout % : 0.0%

PG: 1:1

5.4 Details of student support mechanism for coaching for competitive examinations (If any)

NO				
No. of students beneficiaries	-			
5.5 No. of students qualified in these exa	aminations			
NET 1 SET/SLET	4 GATE	-	CAT	-
IAS/IPS etc State PSC	- UPSC	-	Others	-
5.6 Details of student counselling and ca	reer guidance			
<ul><li>Training through JKC</li><li>Career oriented workshop</li></ul>	ps			

No. of students benefited

95


5.7 Details of campus placement

On campus				Off Campus
Number Organizations Visited	of	Number of Students Participated	Number of Students Placed	Number of Students Placed
6		120	76	-

5.8 Details of gender sensitization programmes

## 5.9 Students Activities


5.9.1 No. of students participated in Sports, Games and other events



#### 5.10 Scholarships and Financial Support

Particulars	Number of students	Amount
Financial support from institution	142	2,59,000
Financial support from government	320	12,85,695
Financial support from other sources	13	71,600
Number of students who received International/ National recognitions	-	-

#### 5.11 Student organised / initiatives



5.12 No. of social initiatives undertaken by the students

5.13 Major grievances of students (if any) redressed:

-		
	-	]

# Criterion – VI

# 6. Governance, Leadership and Management

6.1 State the Vision and Mission of the institution

### VISION:

- To serve the students of different backgrounds and abilities through effective teaching learning experiences and to create professionals.
- To emerge as a premier institute in creating and disseminating knowledge through academic excellence and professional competence to build a better world.
- To create a nurturing ground for the student to foster intellectual innovation and creativity by contributing to the society in a dynamic environment.
- To ensure that teaching, training and academic research from the integral components of our work ethics.

#### MISSION:

- To contribute to society through the pursuit of education at the highest levels of academic excellence.
- To inculcate high moral, Ethical and professional standards among students in order to contribute effectively towards societal and community development.
- To help students embark on a journey of intellectual transformation through diverse living environment.
- To undertake literary activities, co curricular, extracurricular activities and academic industry interface for the overall development of students.

#### CORE VALUES:

- 1. Excellence
- 2. Social responsibility
- 3. Integrity and diversity
- 4. Sustainability
- 5. Innovative teaching learning practices.

- 6.2 Does the Institution has a management Information System -Yes
- 6.3 Quality improvement strategies adopted by the institution for each of the following:
  - 6.3.1 Curriculum Development

Having good rapport with BOS AND regularly participate in curriculum development workshops organised by them.

6.3.2 Teaching and Learning

Workshops, Guest lectures are organised

6.3.3 Examination and Evaluation

Mid-terms, Pre-finals, Quiz, assessment tests

6.3.4 Research and Development

Internet facility and Reference Books

6.3.5 Library, ICT and physical infrastructure / instrumentation

Computers, , Photo copier, ACs, CC Cameras, Printer, UPS, Projector.

6.3.6 Human Resource Management

Special leaves, Teacher's day compliments, increments, EPF, ESI

6.3.7 Faculty and Staff recruitment

University Panel Recruitment

6.3.8 Industry Interaction / Collaboration

Training sessions by HDFC & JKC.

6.3.9 Admission of Students

All UG courses – Merit Basis

B.Com Honours, M Com – Entrance & Counselling conducted by OU

#### 6.4 Welfare

Schemes for

Teaching	EPF, ESI, Special Leave, Loan facilities, c
Non- teaching	ESI, Bonus
Students	Scholarships

6.5 Total corpus fund generated

6.6 Whether annual financial audit has been done



6.7 Whether Academic and Administrative Audit (AAA) has been done?

\_

Audit Type	External		Internal	
	Yes/No	Agency	Yes/No	Authority
Academic	Yes	Osmania University	Yes	Head of the Institution
Administrative	Yes	Commissioner of Higher Education	Yes	Head of the Institution

6.8 Does the University/ Autonomous College declare results within 30 days?

For UG Programmes

No

For PG Programmes



-

6.9 What efforts are made by the University/ Autonomous College for Examination Reforms?

NA

Yes

Yes

6.10 What efforts are made by the University to promote autonomy in the affiliated/constituent colleges?

NA

6.11 Activities and support from the Alumni Association

Scholarships to meritorious students

6.12 Activities and support from the Parent – Teacher Association

\_

6.13 Development programmes for support staff

6.14 Initiatives taken by the institution to make the campus eco-friendly

Planting of saplings in pots in the campus

# **Criterion – VII**

## 7. Innovations and Best Practices

7.1 Innovations introduced during this academic year which have created a positive impact on the functioning of the institution. Give details.

Graduate employability programme, Release of IIMC Diary, Infrastructural developments.

7.2 Provide the Action Taken Report (ATR) based on the plan of action decided upon at the beginning of the year

Plan of Action	Achievements
Career Awareness Programmes	Graduate Employability Program with HDFC
Workshops	Organised workshops with eminent industrialists and educationalists.
Publications	Release of IIMC Diary

7.3 Give two Best Practices of the institution (please see the format in the NAAC Self-study Manuals)

- Graduate employability Programme with HDFC
- Career oriented workshops

#### \*Provide the details in annexure (annexure need to be numbered as i, ii,iii)

0

٧

Name \_\_\_\_\_K..Raghuveer\_\_\_\_\_

#### 7.4 Contribution to environmental awareness / protection

Planting of sapplings in pots are arranged in and around the campus

7.5 Whether environmental audit was conducted?

Yes

7.6 Any other relevant information the institution wishes to add. (For example SWOT Analysis)

Mr.B.Laxmiprasad, B.Com (Hons) II yr student stood first in state at National level essay writing Competition, Mr. Suchindra B.Com (Comp) II yr student won third prize in State level Elocution competition.

### 8. Plans of institution for year(2013-14)

• To conduct programmes on Entrepreneurship Development.

To increase more number of Career oriented programs.

Enhancing more number of social awareness programs.

Name <u>A.V. Ayyapu Reddy</u>	Name	$\_A.V.$	<u>Ayyapu Reddy</u>	
-------------------------------	------	----------	---------------------	--

Signature of the Coordinator, IQAC	***	Signature of the Chairperson, QAC
	***	

Т

### Annexure I

### Abbreviations:

CAS	-	Career Advanced Scheme
CAT	-	Common Admission Test
CBCS	-	Choice Based Credit System
CE	-	Centre for Excellence
СОР	-	Career Oriented Programme
CPE	-	College with Potential for Excellence
DPE	-	Department with Potential for Excellence
GATE	-	Graduate Aptitude Test
NET	-	National Eligibility Test
PEI	-	Physical Education Institution
SAP	-	Special Assistance Programme
SF	-	Self Financing
SLET	-	State Level Eligibility Test
TEI	-	Teacher Education Institution
UPE	-	University with Potential Excellence
UPSC	-	Union Public Service Commission

\*\*\*\*\*

#### **ANNEXURE**

# <u>Almanac (2012-13)</u>

Date	Particulars of the activity
17-06-2012	Week magazine has ranked IIMC as 22nd best commerce college in India.
July 2012	assessment test conducted by Aspiring Minds , Gurgaon
9-08-2012	Work shop on Interview Skills with the support of JKC.
17-08-2012	Workshop on Group discussion and resume writing by Sri M.S.Senapathy and Mrs.Priya Jayaranjan of Siva Sivani Institute of Magnt
24-08-2012	workshop on Project Work was organized, Prof. M.Sulochana, Dean, Faculty of Commerce was the Chief
5-09-2012	students of the college celebrated Teachers' Day
19-09-2012	college installed Lord Ganesha in the college premises
24-09-2012	immersion procession of Lord Ganesha .
25-09-2012	A lecture on Event Management was conducted by Sri Someshwer Cherukure
September,2012	HDFC officials conducted assesment test and interviews for Graduate employability programme.
09-11-2012	Diwali Utsav and Laxmi Pooja
12-12-2012	investment and stock market operation website was launched by Prof.S.V. Satyanarayana, Dean, Faculty of Commerce,OU
20-12-2012	Organised Blood Donation Camp
21st and 22nd	Inter college Carroms Tournament for women : Inter college Carroms
December,2012	Tournament for women was organised
03-01-2013	HDFC Graduate Employability Programme was inaugurated by Sri Ramesh, Joint General Manager and Business Head of A.P. HDFC Ltd.,
07-01-2013	Release of IIMC diary by Prof.A.Sudhakar,Registrar, Dr.B.R.Ambedkar Open University
10-01-2013	Samskruti: As a part of event management curriculum, the program was organized
31-01-2013 to 11-02-2013	Pre-final examinations were conducted